

Ministry of Cooperation | सहकारिता मंत्रालय Government of India | मारत सरकार

CRCS Refund Portal

DEPOSITOR FLOW

Kindly visit CRCS Refund Portal website

www.mocrefund.crcs.gov.in

Home Page

भारत सरकार GOVERNMENT OF INDIA

() English [Hindi]

Shri Narendra Modi

Prime Minister

वयुपेव कुटुम्बकम्

G20



1. Sahara Credit Cooperative Society Limited, Lucknow. 2. Saharayan Universal Multipurpose Society Limited, Bhopal. 3. Humara India Credit Cooperative Society Limited, Kolkata 4, Stars Multipurpose Cooperative Society Limited, Hyderabad.

Depositor Registration	Depositor Login	Hon'ble Supreme Court Order	How to Apply?	FAQ User Manual	Grievance	
6						Ministry of Cooperation
				-	. The second	Website
				4		Initiatives
A P						Videos
			Ind	A P	- 1	CRCS Website
10 10 M		सत्यमेव जयते		0		Portal Helpline
1					100	1800 103 6891 /
	J ZA		C	(a)		1800 103 6893
		Ministry of Cooperation सहक Government of India भारत				
A la				0		
nce its formation. Minis	try of Cooperatio	n has taken number of initia	atives to strengther	the cooperative n	novement in the	

since its formation, Ministry of Cooperation has taken number of initiatives to strengthen the cooperative movement in th country and to protect the interests of the members of the cooperatives.

As a part of these initiatives and to address the grievances of genuine members/depositors of Sahara Group of Cooperative

Depositor Registration Process



Step 1 For Depositor Registration, you need to enter 12 digit Membership Number, last 4 digit Aadhaar Number, 10 digit Aadhaar linked Mobile Number, captcha and press on "Get OTP".

त सरकार GOVERNMENT OF INDIA		(English) (Hindi)
CRCS - SAHARA REFUND POF (For Refunding Depositors of Sahara Group of Credit Co 1. Sahara Credit Cooperative Society Limited, Lucknow.		ed, Kolkata 4. Stars Multipurpose Cooperative Society Limited, Hyderabad.
Depositor Registration Depos	itor Login Hon'ble Supreme Court Order How to Apply?	FAQ User Manual
epositor Registration	Enter 4 digit Aac	dhaar
• Aadhaar Number (Last 4 Digit)	Number	
* Aadhaar Linked Mobile Number	Enter 10 digit Mobi	ile Number
Get OTP		

Step 2 Enter the OTP received on Aadhaar linked Mobile Number and complete the Registration process.

भारत सरकार GOVERNMENT OF INDIA

(1)	CRCS - SAHARA REFUND PORTAL
	(For Refunding Depositors of Sahara Group of Credit Cooperative Societies)
	1. Sahara Credit Cooperative Society Limited, Lucknow. 2. Saharayan Universal Multipurpose Society Limited, Bhopal. 3. Huma

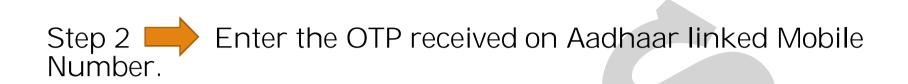
*	Depositor Registration	Depositor Login	Hon'ble Supreme Court Or
De	epositor Registration		
	Aadhaar Number (Last 4 Digit)		
	Get OTP	e OTP received on	Aadhaar
	The second se	obile Number and tration process.	complete

Depositor Login Process



Step 1 — On Depositor Login Screen, enter last 4 digit Aadhaar Number, 10 digit Aadhaar linked Mobile Number, captcha and press on "Get OTP".

Depositor Registration Depositor Login Hon'ble Supreme Court Order positor Log in	
positor Log in	
positor Log in	
	_
Aadhaar Number (Last 4 Digit) Enter last 4 digit Aadhaar	
No	
Aadhaar Linked Mobile Number	
Enter 10 digit Aadbaar I	inkad
Enter 10 digit Aadhaar I	IIIKeu



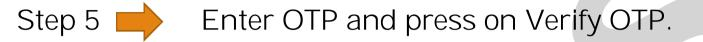
Welcome		Logout
Aadhaar Number(Last 4 Digit) * Aadhaar Number(Last 4 Digit) 1234 * Aadhaar linked mobile number 7045437090 Recend OTP * Enter OTP 		
	Ministry of Cooperation, Government of India. © 2023 All rights reserved. Privacy	

Step 3 Once Depositor Logged in, Depositor will see Aadhaar Consent Screen. Move to next Page after Accepting the terms and conditions by clicking on "I Agree" button.

ñ	Welcome	Logol
_		
	1 UIDAI Declaration 2 Personal Details 3 Claim Details 4 Generate Forms 5 Upload Documents 6 Thank you	
	Depositor Consent for using Aadhaar Data	
		*
	l, hereby provide my consent for the use of my Aadhaar number and personal information for the purpose of electronic Know Your Customer (eKYC) verification	1.
	,By providing this consent, I acknowledge and agree to the following:	
	Purpose: I understand that the purpose of Aadhaar eKYC is to verify and authenticate my identity electronically for availing services or establishing a business relationship with the concerned organization/entity.	
	Information Collection: I authorize the collection of my Aadhaar number and related personal information, such as name, date of birth, gender, and address, fo	r the 💡
	Terms and conditions IAgree Click on I Agree	
	button	
	Next	

Step 4 On Personal Details Screen, enter 12 Digit Aadhaar Number and click on "Get OTP". Depositor will receive OTP on Aadhaar linked Mobile Number.

S			Rear Boost ISBN	ONE EARTH - ONE FAMILY - ONE FOTORE		
Welcome						Logout
1 UIDAI Declaration	2 Personal Details	3 Claim Details	4 Generate Forms	5 Upload Documents	6 Thank you	
* Aadhaar No.	(782598635214) Ger OTP		Enter last 12	digit Aadhaar		
* OTP	Enter OTP Verify OTP		N	0		
Previous Next						

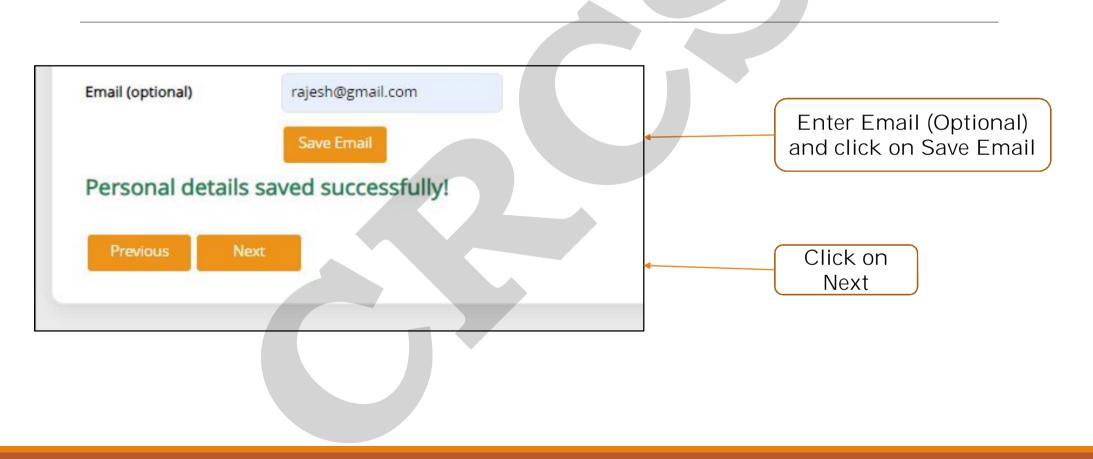


Helcome						Grievance	Logout
						Xana	
1 UIDAI Declaration		2 Personal Details	3 Claim Details	4 Generate Forms	5 Upload Documents	6 Acknowledgement & Receip	pt
* Aadhaar No	691844685461	Get OTP OTP sent on your aad	haa <mark>r li</mark> nked mobile number.				
* OTP	Enter OTP	Verify OTP	Enter C	TP and click o	n		
				verify			

Step 6 After Verifying OTP, the system displays the Aadhaar user details like First Name, Middle Name, Last Name, Date of Birth, Father/Husband Name.

Welcome	
1 UIDAI Declaration	2 Personal Details 3 Claim Details 4 Generate Forms 5 Upload Documents 6 Thank you
* Aadhaar No.	782598635214 Get OTP Sent on your mobile.
* OTP	4569 Verify OTP
Details fetched	from Aadhaar
Details fetched	from Aadhaar
First Name	Rajesh
First Name	Rajesh
First Name Middle Name	Rajesh

Step 7 Also user can enter Email then click on "Save Email" and press "Next" button.



Step 8 Depositor will enter details as displayed on the screen.

1 UIDAI Declaration	2 Personal Details	3 Claim Details	4 Generate Forms	5 0
Society Name	Select Society			
Membership Number	Enter Membership No.			
account Number	Enter Account Number			
eceipt Number	Enter Receipt Number			
ertificate/Passbook No.	0		Please enter details as	
Account Opening Date	DD-MM-YYYY		displayed	
Deposit/Contribution				
mount	Deposited Amount			
Any partial payment rece				
Have you taken loan from	n Society?			
Ipload Deposit Certificate	Choose File No filhosen			
teres unless dische lesses for	ng, .jpg, .jpg, .jpg2) file Or PDF.			

Step 9 Click on "Add Claim" Button and Depositor will see all details in the below grid. Here, Depositor will be able to add multiple Claim Details.

Have you taken loan from Society? * Upload Deposit Certificate Choose Fil Please upload only image(.png, .jpg, .jpg, File size must be lesser than 3MB. Add Clair	g, .jpg2) file Or PDF.				
Claim added successfully! Sr. Society Name Scheme Code 1 SUPER BB-36 (SUM	Membership No. Account No. SL) 916986000134 1698660090		e Deposit ₹ Deposit Partially 87000.00 0.00	r Received ₹ Loan ₹ Loan Rep 0.00 0.00	aid ₹ Action Edit Delete
Previous Next					
	Ministry of Cooperat	ion, Government of	ndia. All rights reserv	/ed.	
				Claim det	ails displa _. here

Step 10 — Once all Claim details are entered, Generate Prefilled Claim Request Form.

"Please ensure that all claims have been entered, before generating forms. After which Depositor will not be able to make any changes or make additional claims."

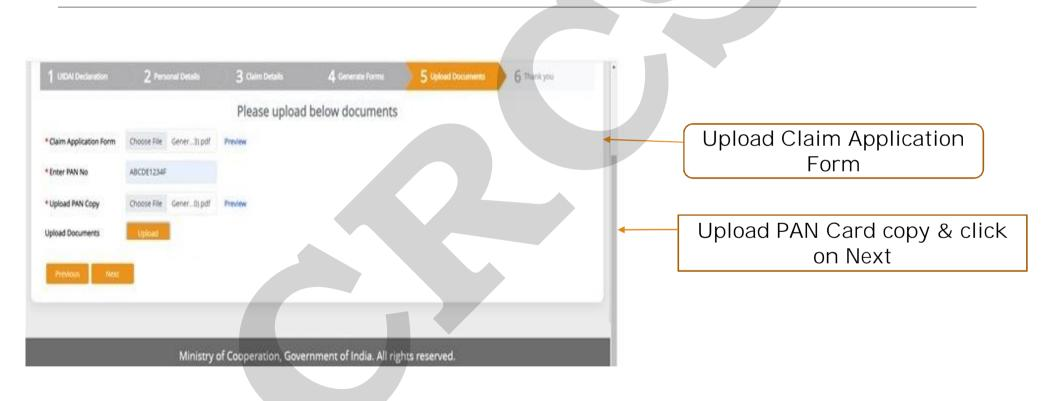
ñ	Welcome			Logout				
1	1 UIDAI Declaration	2 Personal Details	3 Claim Details	4 Generate Forms	5 Upload Documents	6 Thank you		
		Please download below documents						
	Please ensure that or make additional		ntered, before genera	ting forms. After whic	h you will not be able	to make any changes		
	*Generate Claim R	equest form						
	Previous Next							

Step 11 Affix the recent photograph and duly sign across the photo as well as the Claim form.

Claim Request Date: <u>10-07-2023</u> Dear Sir/Madam, I, Full Name: <u>Rajesh Rajesh Rajesh</u> Father/Husband Name: <u>Indraject</u> Address: Date of Birth: <u>06-01-1976</u> , do hereby apply for amount which is to be credited to my following Bank Name: Following are my deposit details:	0.11.17	contribution(s)	PAS YOU PHC Sign acr	UR DTO		Affix photo here & sign across the photo
Claim Society No. Scheme Code Membership No. Ac 432 SCCSL STAR TWO- 924196000929241	ccount No. Receipt No. No. No. 196800346	Account Opening Date Deposit/ Contributio Amount ₹ 01-01-0001 5000000.00	Repaid ₹ ₹	Loan Repaid ₹		
SUMSL				23333.00		
SUMSL 1. <u>Rajesh Rajesh Rajesh</u> , hereby declare that Society Ltd, and have mude legitimate deposit the deposits made by me in the above Societic the deposits made by me in the above Societic <u>Cooperative Society Linited - Lucknow</u> . Soc Society Ltd, Lucknow, Saharayn Universal N and before 29.03.2023 in case of Stars Multip 2. If any of the information given by me in the return the refunded amount along with the app Account' to the said extent. I shall also not pu	its in this Society as per the details e proof of my deposit and claim. T servy Ltd. out of my legitimate inco- vultipurpose Society Ltd. Bhopa purpose Cooperative Society Ltd. above application form is subsequicable interact to "Shahara-CRCS"	r of <u>Sahara Credit Cooperat</u> given above in this applicati di information given above is the said deposit(s) were mad more before 22.03.2022 in ca- l and Humara India Credit C , Hyderabad and in complian uently proven to be incorrect Refund Account' and indem	on form. I have given detai true and correct to the bes e by me in the <u>Sahara Cre</u> e of Sahara Credit Coope ooperative Society Ltd., K cce with relevant Income T or false, I hereby undertal ify the "Sahara CRCS Re	mow. is of all st of my dit rative Colkata ax Laws. ke to find		Signature of Depositor

Step 12 On the "Upload Documents" Screen, upload the Claim Form and PAN Card copy. (PAN Card is mandatory, if Claim Amount is Rs.50,000 or above.)

Note: Size limit for Signed Claim request form with affixed photograph and PAN Card is 2MB and 50KB respectively.



Step 13 — Thank you Page will display with a Claim Request Number. Kindly note the Claim Request Number for future reference.

ारत सरकार GOVERNMENT OF I					4	English
CRCS - SAHAI	RA REFUND PORTAL rs of Sahara Group of Credit Cooperative Socie ative Society Limited, Lucknow. 2. Saharayan L		oal. 3. Humara India Credit Cooperative Socie	ons cantra कट्ट्रावकम् ensi cantra - one ca	NE FUTURE	्राजादी क आजादी क अमृत महोत
😭 Welcome					Grievance	Logo
1 UIDAI Declaration	2 Personal Details	3 Claim Details	4 Generate Forms	5 Upload Documents	6 Acknowledgement	& Receipt
Thank you !						
 Claim Date: 17 	oeen successfully receiv 7-Jul-2023 vledgement No: 230717		dl note the following fo	or future reference.		
An acknowledge upon verificatior Bank Account di	ement SMS is also sent to n by respective Sahara s rectly.	to your Aadhaar Linked Societies and approved	d Mobile NUmber. You d by CRCS. The approve	r claim will be processe ed claim Amount will be	ed in the next 45 d e directly paid into	ays) your